

GaAs SP4T Switch, Absorptive, Single Supply DC - 3.0 GHz

Rev. V6

Features

- Typical Isolation: 35 dB (2.0 GHz)Typical Insertion Loss: 1.2 dB (2.0 GHz)
- Integral ASIC/CMOS Driver
- 50 Ohm Nominal Impedance
- Low DC Power Consumption
- Test Boards Available
- Lead-Free QSOP-24 Package
- 100% Matte Tin Plating over Copper
- Halogen-Free "Green" Mold Compound
- 260°C Reflow Compatible
- RoHS* Compliant Version of SW65-0440

Description

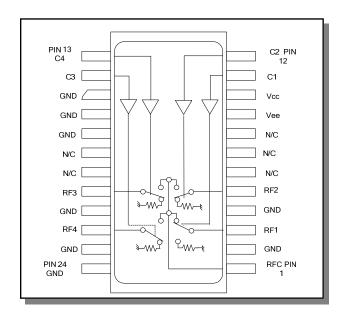
M/A-COM's MASWCC0009 is a GaAs MMIC absorptive SP4T switch with an integral silicon ASIC driver. This device is in a 24-lead plastic package. This switch offers excellent broadband performance and repeatability from DC to 3 GHz, while maintaining low DC power dissipation. The MASWCC0009 is ideally suited for wireless infrastructure applications.

Ordering Information

Part Number	Package		
MASWCC0009	Bulk Packaging		
MASWCC0009TR	1000 piece reel		
MASWCC0009-TB	Sample Test Board		

Note: Reference Application Note M513 for reel size information.

Functional Schematic



Pin Configuration

Pin No.	No. Function Pin No.		Function	
1	RFC	13	C4	
2	GND	14	C3	
3	RF1	15	GND	
4	GND	16	GND	
5	RF2	17	GND	
6	NC 18		NC	
7	NC	19	NC	
8	NC	20	RF3	
9	9 V _{EE} 21		GND	
10	0 V _{CC} 22		RF4	
11	1 C1 23		GND	
12	C2	24	GND	

NC = No Connection

^{*} Restrictions on Hazardous Substances, European Union Directive 2002/95/EC.

[•] North America Tel: 800.366.2266 • Europe Tel: +353.21.244.6400

India Tel: +91.80.4155721
 China Tel: +86.21.2407.1588
 Visit www.macomtech.com for additional data sheets and product information.



GaAs SP4T Switch, Absorptive, Single Supply DC - 3.0 GHz

Rev. V6

Electrical Specifications: $T_A = 25$ °C

Parameter	Test Conditions	Units	Min	Тур	Max
Insertion Loss	DC - 2.0 GHz DC - 3.0 GHz	dB dB	_	1.2 1.3	1.8 2.5
Isolation	DC - 2.0 GHz DC - 3.0 GHz	dB dB	32 25	35 29	_
VSWR RF1-RF4 On RF1- RF4 Off RFC RFC	DC - 3.0 GHz DC - 3.0 GHz DC - 2.0 GHz DC - 3.0 GHz	Ratio Ratio Ratio Ratio	_ _ _ _	1.2:1 1.4:1 1.2:1 1.6:1	1.6:1 1.8:1 1.5:1 2.2:1
Switching Speed 1 T_{rise} T_{fall} T_{on} T_{off} $T_{\text{ransients}}$	10%/90%, 90%/10% 50% TTL to 90%/10% RF In-band (peak to peak)	ns ns mV	_ _ _	15 50 50	50 150 150
1 dB Compression	.05 GHz .5 - 3.0 GHz	dBm dBm	_	+20 +27	_
Input IP ₃	Two tone inputs 0.05 GHz up to +5 dBm 0.5 - 3.0 GHz	dBm dBm	_	+35 +46	_
V _{CC}	_	V	+4.5	+5.0	+5.5
V _{EE}	_	V	-8.0	-5.0	-4.75
V _{IL} V _{IH}	LOW-level input voltage HIGH-level input voltage	V	0.0 2.0	_	0.8 5.0
lin (Input Leakage Current)	Vin = V _{CC} or GND	uA	-1.0	_	1.0
Icc (Quiescent Supply Current)	Vcntrl = V _{CC} or GND	uA	_	250	400
Δlcc (Additional Supply Current Per TTL Input Pin)	V _{CC} = Max, Vcntrl = V _{CC} - 2.1 V	mA	_	_	1.0
lee	VEE min to max, Vin = V_{IL} or V_{IH}	mA	-1.0	-0.2	

Absolute Maximum Ratings 2,3,4

Parameter	Absolute Maximum		
Max. Input Power 0.05 GHz 0.5 - 3.0 GHz	+27 dBm +34 dBm		
V _{CC}	-0.5V ≤ V _{CC} ≤ +7.0V		
V _{EE}	-8.5V ≤ V _{EE} ≤ +0.5V		
V _{CC} - V _{EE}	$-0.5V \le V_{CC} - V_{EE} \le 14.5V$		
Vin ⁵	-0.5V ≤ Vin ≤ V _{CC} + 0.5V		
Operating Temperature	-40°C to +85°C		
Storage Temperature	-65°C to +125°C		

- 2. Exceeding any one or combination of these limits may cause permanent damage to this device.
- 3. M/A-COM does not recommend sustained operation near these survivability limits.
- 4. When the RF input is applied to the terminated port, the absolute maximum power is +30 dBm.
- 5. Standard CMOS TTL interface, latch-up will occur if logic signal is applied prior to power supply.

1. Decoupling capacitors (.1 μ F) are required on the power supply lines.

Truth Table (Switch)

TTL			RF Common To:				
C1	C2	C3	C4	RF1	RF2	RF3	RF4
1	0	0	0	On	Off	Off	Off
0	1	0	0	Off	On	Off	Off
0	0	1	0	Off	Off	On	Off
0	0	0	1	Off	Off	Off	On

0 = TTL Low; 1 = TTL High

[•] North America Tel: 800.366.2266 • Europe Tel: +353.21.244.6400

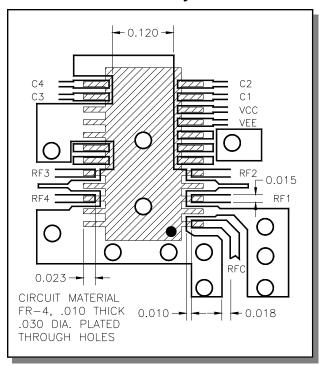
[•] India Tel: +91.80.4155721 • China Tel: +86.21.2407.1588 Visit www.macomtech.com for additional data sheets and product information.



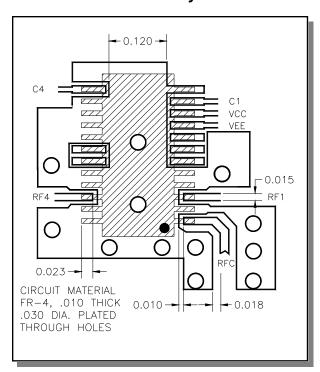
GaAs SP4T Switch, Absorptive, Single Supply DC - 3.0 GHz

Rev. V6

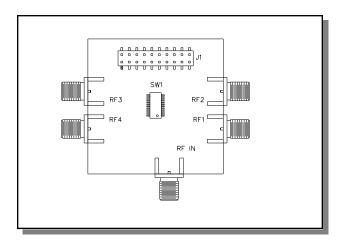
Recommended PCB Layout—SP4T



Recommended PCB Layout—SP2T



Evaluation Board - SW65-0440-TB



Handling Procedures

Please observe the following precautions to avoid damage:

Static Sensitivity

Gallium Arsenide Integrated Circuits are sensitive to electrostatic discharge (ESD) and can be damaged by static electricity. Proper ESD control techniques should be used when handling these devices.

Visit www.macomtech.com for additional data sheets and product information.

• India Tel: +91.80.4155721

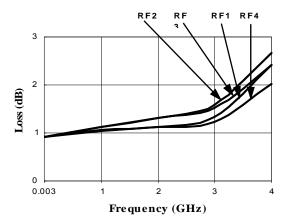


GaAs SP4T Switch, Absorptive, Single Supply DC - 3.0 GHz

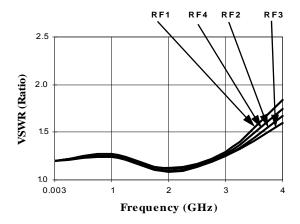
Rev. V6

Typical Performance Curves

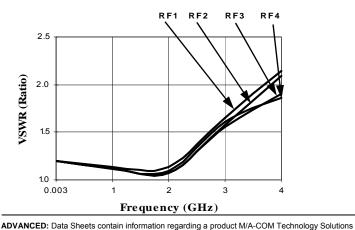
Insertion Loss (dB) @ +25°C



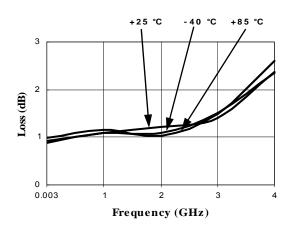
RF1 - RF4 On VSWR @ +25°C



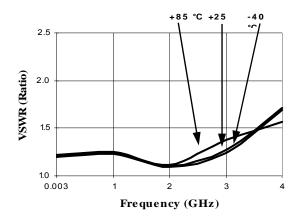
RFC On VSWR @ +25°C



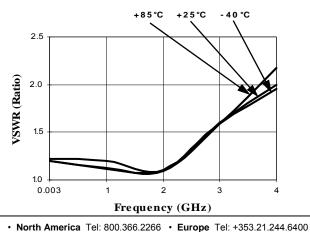
Loss Variation Over Temp. (dB)



RF1 - RF4 On VSWR Temp. Variation



RFC On VSWR Temp. Variation



- - India Tel: +91.80.4155721

- China Tel: +86.21.2407.1588 Visit www.macomtech.com for additional data sheets and product information.

is considering for development. Performance is based on target specifications, simulated results, and/or prototype measurements. Commitment to develop is not guaranteed. PRELIMINARY: Data Sheets contain information regarding a product M/A-COM Technology Solutions has under development. Performance is based on engineering tests. Specifications are typical. Mechanical outline has been fixed. Engineering samples and/or test data may be available. Commitment to produce in volume is not guaranteed.

M/A-COM Technology Solutions Inc. and its affiliates reserve the right to make changes to the product(s) or information contained herein without notice.

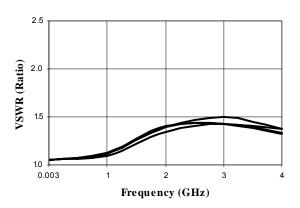


GaAs SP4T Switch, Absorptive, Single Supply DC - 3.0 GHz

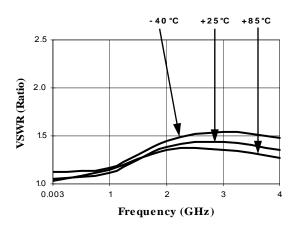
Rev. V6

Typical Performance Curves

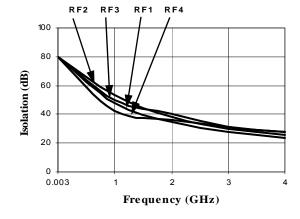
RF1 - RF4 Off VSWR @ +25°C



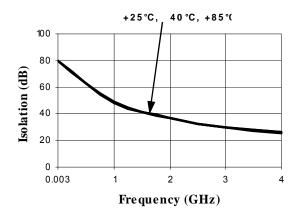
RF1 - RF4 Off VSWR Temp. Variation



Isolation (dB) @ +25°C



Isolation Temp. Variation (dB)



• India Tel: +91.80.4155721

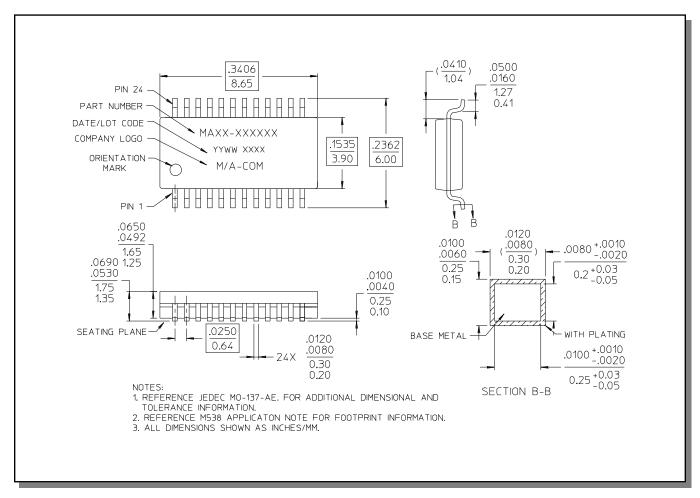
• China Tel: +86.21.2407.1588 Visit www.macomtech.com for additional data sheets and product information.



GaAs SP4T Switch, Absorptive, Single Supply DC - 3.0 GHz

Rev. V6

Lead-Free, QSOP-24[†]



[†] Reference Application Note M538 for lead-free solder reflow recommendations.